Universal's Islands Of Adventure With Disabilities





Table of Contents

0		. ,		_
	U	V	e	r

Tour Summary

Introduction

Tips

Chapter 1 - Arriving at Islands of Adventure

Chapter 2 - Port of Entry / Marvel

Superhero Island

Chapter 3 - Toon Lagoon / Jurassic Park

Chapter 4 - Lost Continent / Seuss Landing

Chapter 5 - Islands of Adventure After Dark

Maps

Author Biography


Publisher


Tour Summary

Conveniently located next door to Universal Studios Orlando, Universal's Islands of Adventure takes guests inside the world of childhood dreams and fantasies. The park is often billed as a thrill park, and it is true that several rides carry health restrictions. However, the thrill rides are just a small part of the overall experience. In this tour, a former employee will act as your personal guide. You will learn to navigate the park like a pro, choosing the experiences that are right for you. You will also discover hidden secrets and insider information not often revealed to the general public.


Back to Table of Contents

Introduction





If you have a disability, you are well aware of the difficulties of travel.



Although the Americans with Disabilities Act of 1990 greatly improved accessibility in the United States, some tourist destinations remain much more disabled-friendly than others.



Fortunately, like its sister park next door, Universal's Islands of Adventure is one of the most accessible vacation destinations in the world.



Islands of Adventure is often described as a thrill park, and it is true that some attractions carry health restrictions.



However, it is also a highly immersive,



technologically advanced fantasy world



featuring numerous attractions, shops and dining locations that are appropriate for all.



No experience will be denied simply due to your disability.



Nonetheless, the sheer size of the park and the range of options can make it feel overwhelming.



In this tour, a former employee will act as your personal guide,



explaining your choices at each attraction and providing tips and tricks to help you make the most of your experience.



Along the way, you will learn insider secrets about this unique park.

Back to Table of Contents